FEDERAL
QUALIFIED
OPPORTUNITY
ZONE



FORMER MACY'S LOCATED OVER THREE LEVELS AND 180,000 SF







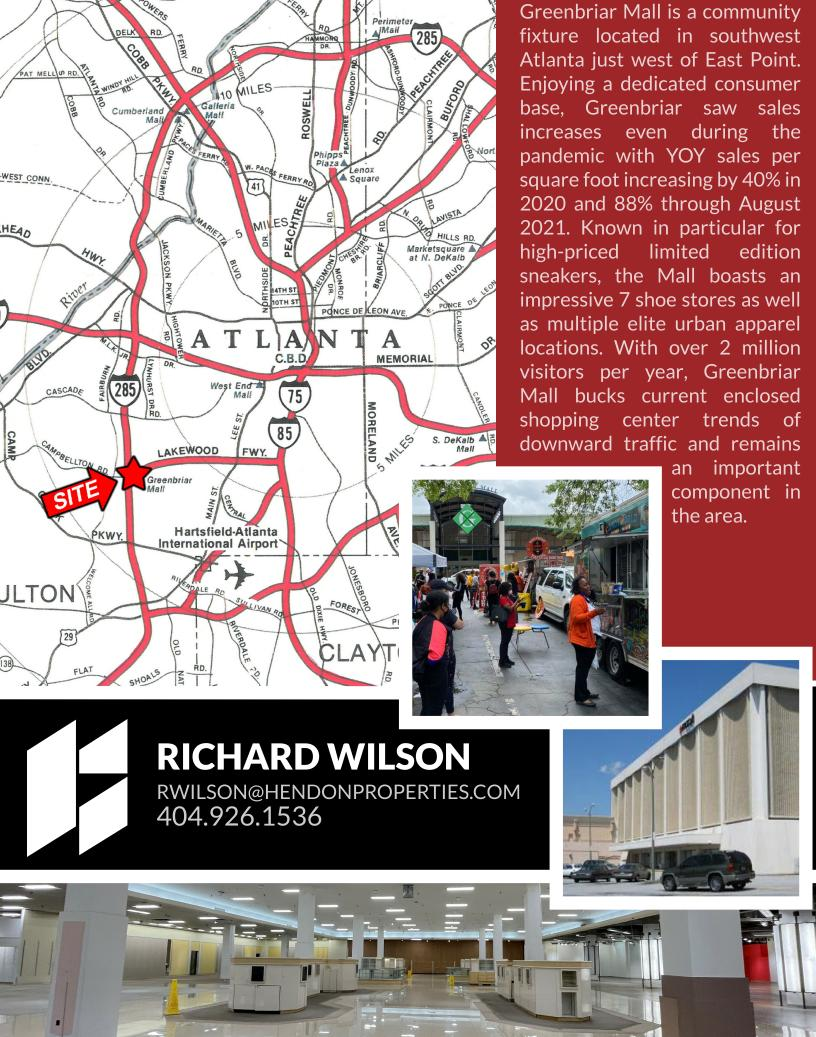
GREENBRIAR MALL ANCHOR

2841 GREENBRIAR PKWY SW. ATLANTA, GA 30331

PROPERTY FEATURES

- Located 5 miles away from Hartsfield Jackson Atlanta International Airport, the world's busiest airport
- Convenient access to Interstate 285 (157,904 VPD) and Langford Parkway (20,201 VPD) with proposed mass-transit (MARTA) node adjacent to property
- An Atlanta landmark since 1965 with a unique mix of stores, including the first mall Chick-fil-A in the

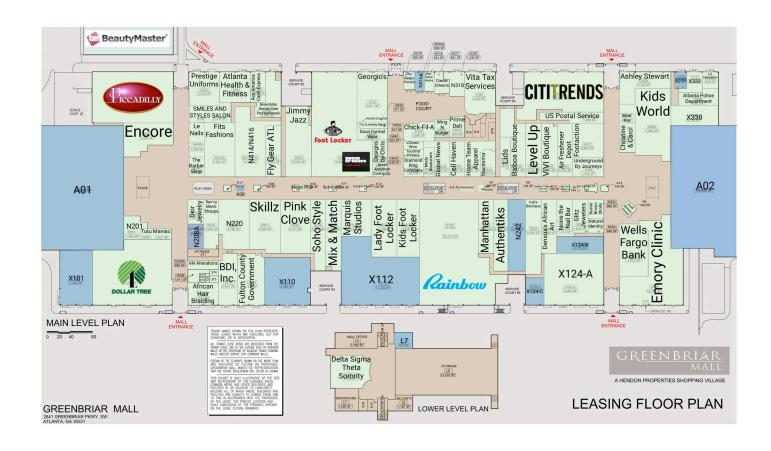
- country
- Boasts a top sales volume Footlocker and Piccadilly Cafeteria
- Convenient services including a Tag Office, U.S. Post Office, several hair & nail salons, multiple banks, a seven-restaurant food court, a dialysis center, a dental office, and many one-of-a-kind clothing stores



GREENBRIAR MALL

2841 Greenbriar Pkwy SW, Atlanta, GA 30331 Fulton County





GREENBRIAR MALL

2841 Greenbriar Pkwy SW, Atlanta, GA 30331 Fulton County

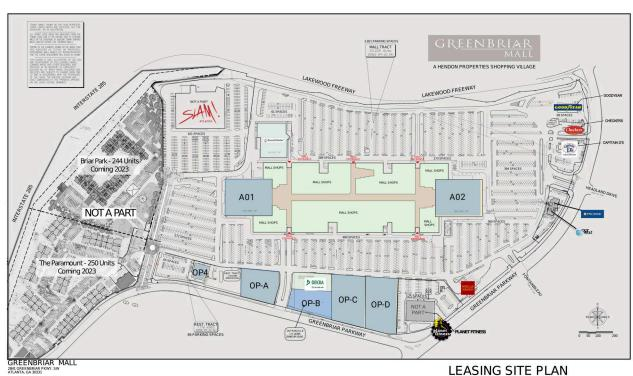


A01	Available	129,960 SF	N436	Wing N Burger	1,023 SF
A02	Available	180,000 SF	N438	Chick-Fil-A	1,699 SF
A03	Dollar Tree	15,263 SF	N440	Classic Brow	553 SF
A04	Beauty Master	34,000 SF	N442	Touchtel Wireless	548 SF
K07	Gold Treasures	144 SF	N446A	Diamond Ring Company	981 SF
N201	The Perfect Dress Atlanta	1,292 SF	N447	Medu Bookstore	954 SF
N202	Tutu Maniac	1,027 SF	N448	Global News	1,970 SF
N206A	VN Alterations	668 SF	N450	Cell Haven	1,728 SF
N208	Dior Jewelry	1,200 SF	N452	Home Team Apparel	2,222 SF
N208A	Available	1,975 SF	N454	Nacirema	1,282 SF
N210	Sav'vy Men's Shoppe	2,500 SF	N456	Lids	1,377 SF
N220	Shoe Show	4,786 SF	N458	Balboa Boutique	3,564 SF
N221	Skillz	4,994 SF	N460A	Level Up	2,536 SF
N224	Pink Clove	5,101 SF	N462	ViVI Boutique	2,614 SF
N226	Soho Style	3,197 SF	N464	Air Freshener Depot	2,543 SF
N228	Mix & Match	3,348 SF	N468	Underground By Journeys	1,935 SF
N232	Marquis Studios	3,456 SF	N470	Footaction	3,305 SF
N233	Lady Foot Locker	4,000 SF	N470 N472	US Postal Service	1,990 SF
N234	Kids Foot Locker	5,000 SF	N472 N476	Silver Key	491 SF
N234 N238	Manhattan	2,565 SF	N478A	Christine & Carol	1,502 SF
N240	Authentiks	2,498 SF	N480	Kids World	7,095 SF
N242	Available	3,296 SF	P06	Avon Beauty Center	400 SF
N243	Cali's Boutique	3,390 SF	X101	Available	5,483 SF
N245 N246	Densua's African Art	2,538 SF	X101	African Hair Braiding	2,023 SF
N248	Noire the Nail Bar	1,757 SF	X102 X104	BDI, Inc.	2,844 SF
N250	Glitz Jewelers	1,757 SF 1,602 SF	X104 X106A	Fulton County Government	4,315 SF
N250 N252	Buster Brown Shoes	982 SF	X100A X110	Available	6,990 SF
N252 N254		648 SF	X110 X112	Available	13,776 SF
N256	Natural Identity Wells Fargo Bank	4,522 SF	X120	Rainbow	23,378 SF
N300	Piccadilly Cafeteria	12,600 SF	X120 X124-A	South Fulton Tax Office	9,465 SF
N315	Red Velvet Mama	12,000 SF 534 SF	X124-A X124-B	Available	2,135 SF
N315 N316		635 SF	X124-B X124-C	Available	2,135 SF 1,770 SF
N316A	The Sleepy Potato	580 SF			
N310A N317	Available Craola Orlogos	891 SF	X126 X302	Emory Clinic	10,356 SF
N317 N318	Creole Orleans			Prestige Uniforms	3,240 SF
N402	Mr. Everything	1,340 SF	X304	Atlanta Health & Fitness	2,960 SF
	SMILES AND STYLES SALON	2,414 SF	X305	Ace America Cash Express	1,497 SF
N404B	Le Nails	691 SF	X306	Greenbriar Dental Care Professionals	2,295 SF
N405	Encore	4,087 SF	X310	Georgio's	4,611 SF
N406	The Barber Shop	933 SF	X320	Vita Tax Services	4,000 SF
N410A	Fits Fashions	5,244 SF	X326A	Citi Trends	10,357 SF
N414/N416	Austin 5	6,370 SF	X328	Ashley Stewart	3,125 SF
N418	Fly Gear ATL	2,554 SF	X330	Available	660 SF
N420	Jimmy Jazz	5,535 SF	X332	Seven Beauty Spa	1,055 SF
N422	Foot Locker	16,643 SF	X334	LA Insurance	836 SF
N422A	House of Hoops by Foot Locker	004.05	X336	Atlanta Police Department	1,927 SF
N425	Great American Cookie Co.	694 SF	X338	Haley's Bounce House	3,150 SF
N426	Designs by Chris	1,040 SF			
N428	Savvi Formal Wear	1,108 SF			
N430	Fix It Jewelry Repair	517 SF			
N432	Paradise Smoothies	371 SF			
N434	Prime Deli	804 SF			

GREENBRIAR MALL

2841 Greenbriar Pkwy SW, Atlanta, GA 30331 Fulton County





EFFECTIVE DATE: APRIL 1, 2022

(A01	Available	
(A02	Available	
A04	Beauty Master	
OP-A	Available	.91ac
OP-B	Available	1.00ac
OP-C	Available	1.31ac

OP-D	Available	1.57ac
OP2	Captain D's	2,400SF
OP3	Checker's	628SF
OP4	Available	7,709SF)
OP5	Dekra Automotive North America	1,152SF



Executive Summary

Greenbriar Mall 2841 Greenbriar Pkwy SW, Atlanta, Georgia, 30331

Rings: 3, 5, 7 mile radii Longitude: -84.48909

	3 miles	5 miles	7 miles
Population			
2000 Population	66,036	160,398	295,572
2010 Population	65,014	152,708	278,221
2019 Population	70,228	163,725	300,206
2024 Population	73,286	170,904	313,667
2000-2010 Annual Rate	-0.16%	-0.49%	-0.60%
2010-2019 Annual Rate	0.84%	0.76%	0.83%
2019-2024 Annual Rate	0.86%	0.86%	0.88%
2019 Male Population	45.7%	45.9%	46.5%
2019 Female Population	54.3%	54.1%	53.5%
2019 Median Age	36.7	37.0	35.0

In the identified area, the current year population is 300,206. In 2010, the Census count in the area was 278,221. The rate of change since 2010 was 0.83% annually. The five-year projection for the population in the area is 313,667 representing a change of 0.88% annually from 2019 to 2024. Currently, the population is 46.5% male and 53.5% female.

Median Age

The median age in this area is 36.7, compared to U.S. median age of 38.5.

6.9%	6.5%	6.0%
87.9%	88.6%	88.7%
0.2%	0.2%	0.2%
0.8%	0.7%	1.0%
0.0%	0.0%	0.0%
2.4%	2.2%	2.2%
1.8%	1.8%	1.9%
4.7%	4.4%	4.5%
	87.9% 0.2% 0.8% 0.0% 2.4% 1.8%	87.9% 88.6% 0.2% 0.2% 0.8% 0.7% 0.0% 0.0% 2.4% 2.2% 1.8% 1.8%

Persons of Hispanic origin represent 4.5% of the population in the identified area compared to 18.6% of the U.S. population. Persons of Hispanic Origin may be of any race. The Diversity Index, which measures the probability that two people from the same area will be from different race/ethnic groups, is 27.8 in the identified area, compared to 64.8 for the U.S. as a whole.

Households			
2019 Wealth Index	48	54	49
2000 Households	25,647	60,349	106,690
2010 Households	26,937	61,368	107,367
2019 Total Households	29,149	65,888	115,909
2024 Total Households	30,364	68,668	121,065
2000-2010 Annual Rate	0.49%	0.17%	0.06%
2010-2019 Annual Rate	0.86%	0.77%	0.83%
2019-2024 Annual Rate	0.82%	0.83%	0.87%
2019 Average Household Size	2.39	2.46	2.51

The household count in this area has changed from 107,367 in 2010 to 115,909 in the current year, a change of 0.83% annually. The five-year projection of households is 121,065, a change of 0.87% annually from the current year total. Average household size is currently 2.51, compared to 2.51 in the year 2010. The number of families in the current year is 67,955 in the specified area.

Data Note: Income is expressed in current dollars. Housing Affordability Index and Percent of Income for Mortgage calculations are only available for areas with 50 or more owner-occupied housing units.

Source: U.S. Census Bureau, Census 2010 Summary File 1. Esri forecasts for 2019 and 2024. Esri converted Census 2000 data into 2010 geography.

© 2020 Esri Page 1 of 2

Prepared by Esri

Latitude: 33.69037



Executive Summary

Greenbriar Mall 2841 Greenbriar Pkwy SW, Atlanta, Georgia, 30331

Rings: 3, 5, 7 mile radii

Prepared by Esri Latitude: 33.69037 Longitude: -84.48909

3 , ,			9
	3 miles	5 miles	7 miles
Mortgage Income			
2019 Percent of Income for Mortgage	20.8%	21.8%	21.7%
Median Household Income			
2019 Median Household Income	\$39,737	\$39,437	\$37,562
2024 Median Household Income	\$47,273	\$47,023	\$44,701
2019-2024 Annual Rate	3.53%	3.58%	3.54%
Average Household Income			
2019 Average Household Income	\$56,329	\$57,706	\$55,702
2024 Average Household Income	\$66,940	\$69,252	\$66,983
2019-2024 Annual Rate	3.51%	3.72%	3.76%
Per Capita Income			
2019 Per Capita Income	\$23,431	\$23,265	\$21,632
2024 Per Capita Income	\$27,790	\$27,871	\$25,987
2019-2024 Annual Rate	3.47%	3.68%	3.74%
Households by Income			

Current median household income is \$37,562 in the area, compared to \$60,548 for all U.S. households. Median household income is projected to be \$44,701 in five years, compared to \$69,180 for all U.S. households

Current average household income is \$55,702 in this area, compared to \$87,398 for all U.S. households. Average household income is projected to be \$66,983 in five years, compared to \$99,638 for all U.S. households

Current per capita income is \$21,632 in the area, compared to the U.S. per capita income of \$33,028. The per capita income is projected to be \$25,987 in five years, compared to \$36,530 for all U.S. households

Housing			
2019 Housing Affordability Index	117	111	112
2000 Total Housing Units	27,625	64,945	116,830
2000 Owner Occupied Housing Units	11,842	28,180	46,510
2000 Renter Occupied Housing Units	13,805	32,169	60,180
2000 Vacant Housing Units	1,978	4,596	10,140
2010 Total Housing Units	32,802	75,204	134,817
2010 Owner Occupied Housing Units	11,797	28,334	48,169
2010 Renter Occupied Housing Units	15,140	33,034	59,198
2010 Vacant Housing Units	5,865	13,836	27,450
2019 Total Housing Units	34,510	79,198	142,664
2019 Owner Occupied Housing Units	11,849	28,727	49,762
2019 Renter Occupied Housing Units	17,300	37,161	66,147
2019 Vacant Housing Units	5,361	13,310	26,755
2024 Total Housing Units	35,856	82,309	148,516
2024 Owner Occupied Housing Units	12,802	31,085	53,977
2024 Renter Occupied Housing Units	17,562	37,583	67,088
2024 Vacant Housing Units	5,492	13,641	27,451

Currently, 34.9% of the 142,664 housing units in the area are owner occupied; 46.4%, renter occupied; and 18.8% are vacant. Currently, in the U.S., 56.4% of the housing units in the area are owner occupied; 32.4% are renter occupied; and 11.2% are vacant. In 2010, there were 134,817 housing units in the area - 35.7% owner occupied, 43.9% renter occupied, and 20.4% vacant. The annual rate of change in housing units since 2010 is 2.55%. Median home value in the area is \$166,958, compared to a median home value of \$234,154 for the U.S. In five years, median value is projected to change by 2.64% annually to \$190,170.

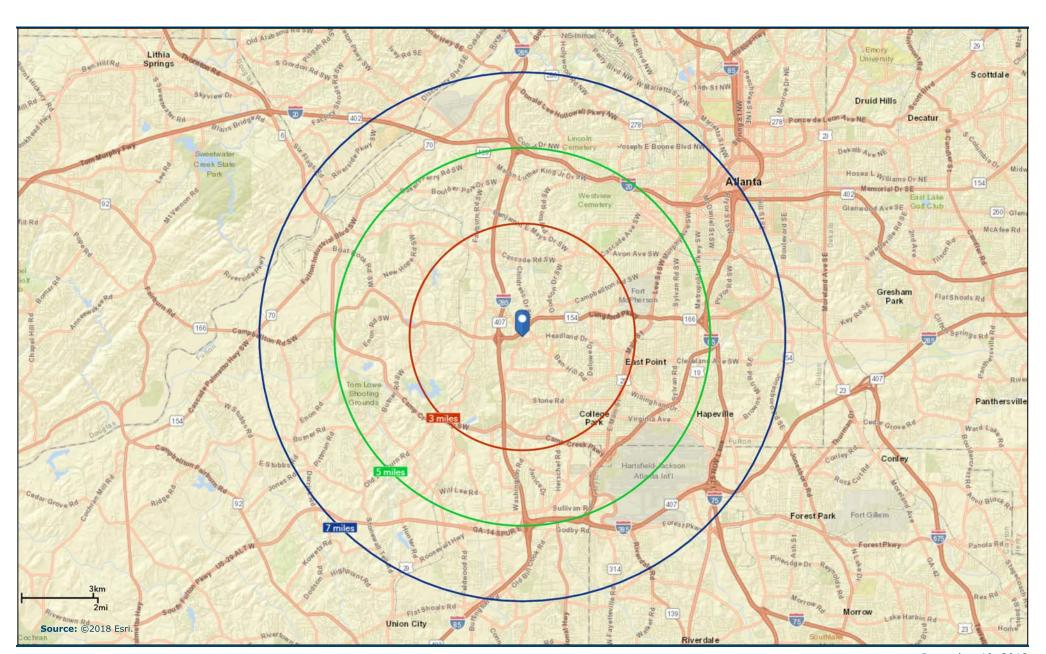
Data Note: Income is expressed in current dollars. Housing Affordability Index and Percent of Income for Mortgage calculations are only available for areas with 50 or more owner-occupied housing units.

Source: U.S. Census Bureau, Census 2010 Summary File 1. Esri forecasts for 2019 and 2024. Esri converted Census 2000 data into 2010 geography.

©2020 Esri Page 2 of 2



3 5 7 Mile Radius



December 19, 2018

©2018 Esri Page 1 of 1